




3664 OPTICAL POWER METER

Optical/Telecom Measurement



Control the Quality of Your Optical Power Sources



Catering to a Broad Spectrum of Optical Pickup Measurement Applications

The **3664 Optical Power Meter** serves the dual purposes of not only as a convenient tool for the R&D and field maintenance of devices that incorporate laser light sources, but also as the primary instrument for measuring the quality of the optical pickup that is the core of today's high tech equipment such as DVD recorders, CD drives, copiers, laser printers, etc., during their production.

The built-in compensation feature, indispensable for manufacturing applications, allows you to set the standard value based on a measured value at the touch of a button, and equate the value to all subsequent measurements falling within the accuracy range.

Powerful Features

■ Superior cost performance

Guaranteed accuracy of ±5%, ideal for the production and testing of optical pickup devices(in combination with the **9742** Optical Sensor)

Scaling functionality and USB compatibility all for one reasonable price.

Analog output

Built-in analog output terminal useful for testing variance.

■ 2 Power settings

Compatible to both DC power (AA alkaline battery) and AC power (with AC adapter). Choose a power method to suit your application.

Wavelength setting resolution up to 1 nm

Set precise wavelengths ranging from 320 nm~1100 nm.

When used in conjunction with the 9742 Optical Sensor, store up to 6 custom wavelengths in the 3664's internal memory, in addition to the default 633/635/650/780 nm settings.

MAX/MIN/AVE measurement

Display maximum, minimum, and averages, as well as make relative measurements. (Both W/dBm available.)

Switch Display

One-touch toggle between linear (W) and log

Toggle the results during relative measurement, or while MAX/MIN/AVE display is shown.



Scaling

Adjust for sensitivity at the wavelength level, and easily integrate the 3664 into an inspection standard device.

■ Large, easy-to-read LCD display

All the data you need is displayed on a large screen. Measured values, measured wavelength, relative reference value, range, measurement mode, etc. are all available at a glance.

Relative measurement

Display measurements as relative values, i.e., the difference from a set reference value. Load reference values from a measured value or define according to your requirements. (Both W/dBm available.)

Hold the Range with a Single Touch

Bypass the Auto-Range feature to temporarily hold the 3664 at the desired range for analog output at the touch of a button.



Upload data through the USB interface

Program your PC to download captured data, configure and even control the 3664 through the USB interface. (USB driver software included)



USB connector with dust cap





From Production to R&D to Maintenance

Maximum/Minimum/Average display

(Averaging count: 2 to 100, moving average)

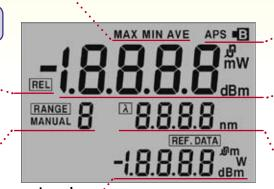
Measured MAX/MIN/AVE can also be shown for relative measurements.

Screen (actual size)

Relative measurement display

Measurement range display

"MANUAL" is displayed during manual operation



Battery Low Warning Auto power-save feature

(During battery-powered operation, the 3664 automatically shuts off after 10 minutes of

Large, easy-to-read measurements and unit notation

Set wavelength display

Up to 10 wavelength memory presets can be configured, including the defaults for each optical sensor

Relative measurement mode: reference value displayed

■ 3664 OPTICAL POWER METER Specifications

Accuracy: 23°±5°C (73°±9°F), less than 80% rh One year accuracy guarantee

Optical power measurement : Units W/dBm

Range: Auto (manual settings available)

Accuracy: $\pm 0.7\%$ ($\pm 5\%$ when used with optional light sensor)

Calibration wavelength: Resolution of 1 nm, automatic calibration of sensor,

up to 10 wavelength presets available (including

defaults for each sensor)

Scaling: Configurable for each wavelength

Optical loss measurement: Displays a measured value compared with a

reference value

(Displayed value = measurement - reference)

* Reference value can be based on a measurement, or input

* Settings range: 0.001 nW to 1.9999 W (-90.00 dBm to 33.00

Display: 4 1/2 digits, up to 19999. Display resolution: 0.01 dBm/0.01 dB

Measurement display : Units: $nW/\mu W/mW/dBm/dB$ Wavelength display: 4 digits, unit: nm

Display refresh rate: Approx. 330 ms

MAX/MIN display: Displays MAX/MIN during measurement

AVE display: Moving average, average count configurable from 2

Analog Output: Approx. 1 V at sensor correction input

Output resistance : 50Ω

Output connector: ø3.5 mini jack

Interface: USB Ver1.1

Output of measurement data, configuration and

control supported

Included features: Auto power save, configuration backup, battery

Applicable standards: Safety standard: EN61010-1:2001 Pollution degree 2

EMC:EN61326:1997+A1:1998+A2:2001

EM61000-3-2:2000

EM61000-3-3:1995+A1:2001

Power: LR6(AA) Alkaline battery X4, AC adapter (9445-02/9445-03)

Max. rated power: 1.6 VA

Operating time: Approx. 60 hours (when using battery, continuous use with

9742 optical sensor as correction input)

Operating conditions: 0°C to -40°C (32°F to 104°F), up to 80% rh (no condensation) Storage conditions: -10°C to 50°C (14°F to 122°F), up to 80% rh (no condensation) Operating environment: Indoor, up to elevation of 2000 meters (6562 feet)

Dimensions and weight: Approx. 85WX160HX35Dmm(3.35WX6.30HX1.38 D inches) (excluding protrusions), Approx. 270g(9.5 oz.) (without

■ 9742, 9742-10 OPTICAL SENSOR Specifications

Accuracy: 23°±5°C (73°±9°F), less than 80% rh

One year accuracy guarantee

Measured wavelength: 320 to 1100 nm

Measured power: -59 dBm to +17 dBm (correction wavelength)

Maximum rated value: 50 mW (+17 dBm) (under direct lighting)

Receiving element: Si Photo diode

Receptor size: Approx. 9.6mm × 9.6mm (0.38" × 0.38")

Accuracy: ±4.3%

(±5% when used with **3664** POWER METER)

[Correction conditions] correction wavelength 633 nm, correction power 100 μ W, when ø approx. 2mm (0.08") parallel beam strikes perpendicular to center of optical sensor,

CW light

Wavelength configuration defaults: 633 nm, 635 nm, 650 nm, 780 nm

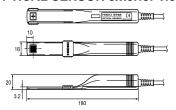
Operating conditions: 0°C to -40°C (32°F to 104°F), up to 80% rh (no condensation) Storage conditions: -10°C to 50°C (14°F to 122°F), up to 80% rh (no condensation) Operating environment: Indoor, elevation up to 2000 meters (6562 ft)

Dimensions and weight: 9742: Approx. $18W \times 180H \times 20D \text{ mm}$ (0.71 W X $7.09H \times 0.79 D$ inches) (excluding protrusions), Approx. 100g (3.5 oz.), cable length: Approx.

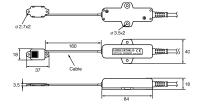
2m (6.56 ft) **9742-10**: Receiving unit: Approx. 18W × 37H × 3.5Dmm $(0.71 \text{ W} \times 1.46 \text{H} \times 0.14 \text{ D} \text{ inches})$

(excluding cable unit, cover), main unit:Approx. 40W X 84H X 18D mm(1.57 WX3.31 HX 0.71 D inch)(Cable unit, excluding protrusions), Approx. 100g(3.5 oz.), receiver-body cable: Approx. 160mm(6.30"), cable length: Approx. 2m (6.56 ft)

9742 OPTICAL SENSOR exterior view



9742-10 OPTICAL SENSOR exterior view (for reference, can be secured with screws)



■ Option Specifications






■ Options

9742 **OPTICAL SENSOR** 9742-10 **OPTICAL SENSOR** 9246 **CARRYING CASE**

3664 OPTICAL POWER METER

Accessories: 9445-02 AC ADAPTER (UL) (1) or 9445-03 AC ADAPTER (CEE) (1), 9094 OUTPUT CORD (1) USB CABLE (1), USB Driver CD-R (1), Strap (1), Batteries (AA×4)



The **3664 POWER METER** must be used in conjunction with either the 9742 or 9742-10 OPTICAL SENSOR, sold separately.

Telecommunicati





HIOKI E.E. CORPORATION

HEAD OFFICE:

81 Koizumi, Ueda, Nagano, 386-1192, Japan TEL +81-268-28-0562 / FAX +81-268-28-0568 E-mail: os-com@hioki.co.jp

HIOKI USA CORPORATION:

6 Corporate Drive, Cranbury, NJ 08512 USA TEL +1-609-409-9109 / FAX +1-609-409-9108 E-mail: hioki@hiokiusa.com

DISTRIBUTED BY

Shanghai Representative Office: 1704 Shanghai Times Square Office: 93 Huaihai Zhong Road Shanghai, 200021, P.R.China TEL +86-21-6391-0090, 0092 FAX +86-21-6391-0360 E-mail: info@hioki.cn